

Soft Touch Rev Control PN 8728

ONLINE PRODUCT REGISTRATION: Register your MSD product online. Registering your product will help if there is ever a warranty issue with your product and helps the MSD R&D team create new products that you ask for! Go to www.msdperformance.com/registration.

Note: This Soft Touch Rev Control, PN 8728, is designed for inductive style ignition systems only. It cannot be used with an MSD Ignition Control!

Parts Included:

- 1 Soft Touch Rev Control
- 4 Mounting Pads and Sleeves
- 4 RPM Modules, 3,000, 6,000, 7,000, 8,000
- 4 Wire Splicers
- 4 Self Tapping Screws
- 4 Wire Insulating Caps

WARNING: During installation, disconnect the battery cables. When disconnecting the battery, always remove he Negative cable first and install it last.

Note: The RPM limit is set with plug-in rpm modules. If an rpm module is not installed, there will be no rpm limit.

CYLINDER SELECT

The Soft Touch Rev Control comes from MSD programmed for 8-cylinder applications. It can easily be adjusted for operation on other engines by cutting the cylinder select wire loops (Figure 1). If the loops are cut, use the supplied insulating caps to seal the wire ends.

MOUNTING

The Rev Control can be mounted in the engine

compartment but away from direct heat sources. It is recommended to mount it where the rpm module is easy to access for rpm adjustments. Make sure all of the wiring reaches their connections. Once a suitable mounting location is determined mark the location of the mounting holes by using the unit as a template. Remove the unit and use an 1/8" bit to drill the holes. Install the supplied mounts and use the four self tapping screws to secure the Control (Figure 2).

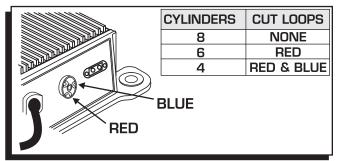


Figure 1 Selecting the Number of Cylinders.

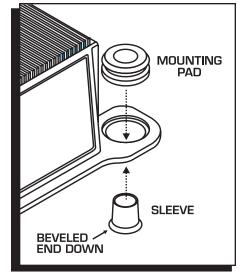


Figure 2 Installing the Vibration Mounts.

WIRING

WARNING: High voltage is present on the coil terminals. Do Not touch the coil terminals or tower when the engine is cranking or running.

Red	Connects to a switched 12 volt source.	
Black	Connects to ground on the engine.	
Green	Connects to the coil negative (-) terminal.	
Trigger Pickup Wires		
White	If the distributor is triggered by breaker points or an amplifier, this wire needs to be spliced to its trigger wire.	
Violet	If the distributor uses a magnetic pickup, this wire needs to be spliced into the positive mag pickup wire.	

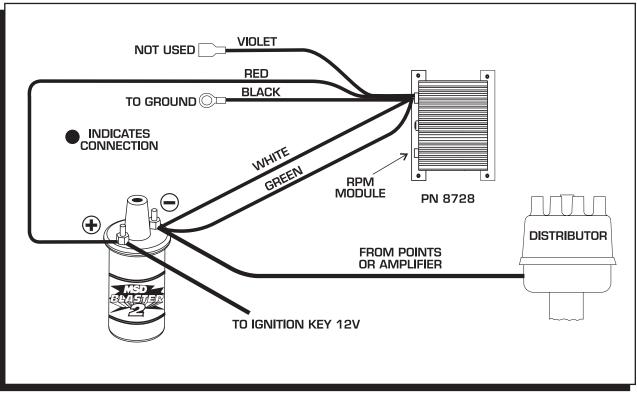


Figure 3 Wiring to a Points/Amplifier Ignition.

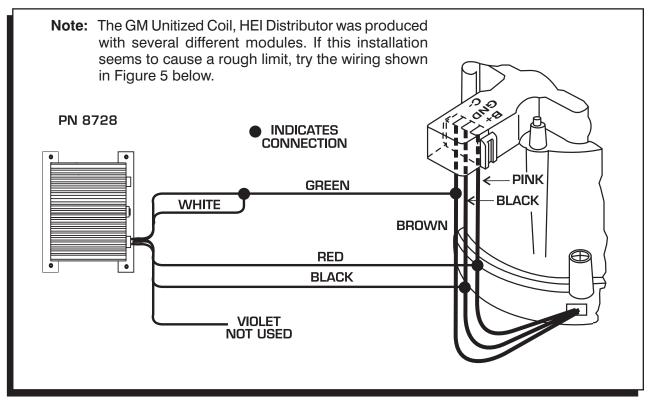
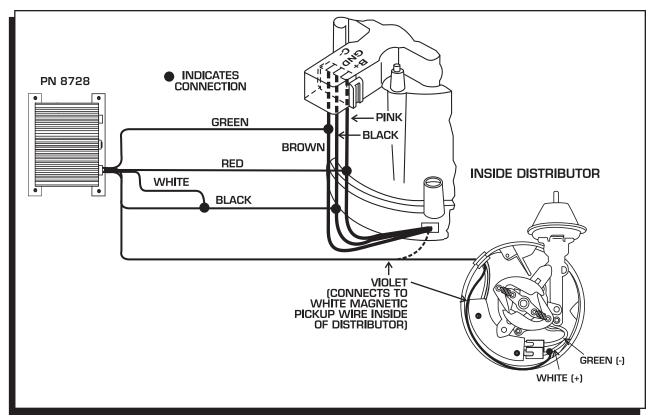


Figure 4 Wiring to a GM HEI Distributor, using the Module.





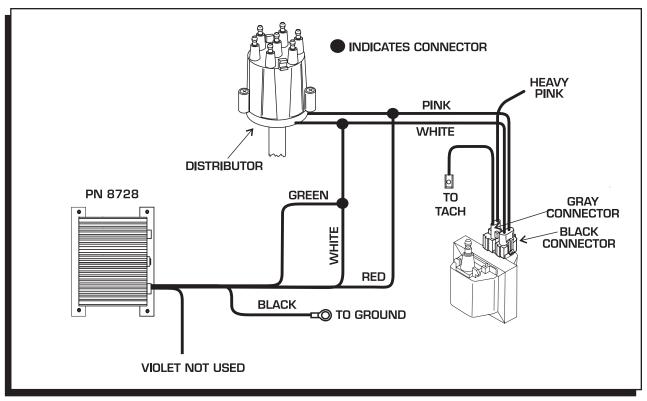


Figure 6 Wiring to a GM Dual Connector Coil System.

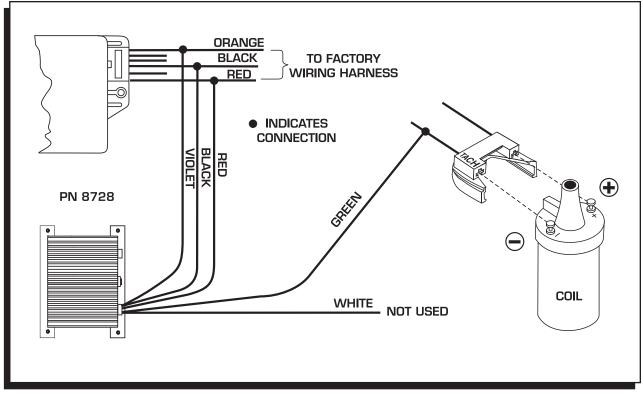


Figure 7 Wiring to a Ford Duraspark Ignition.

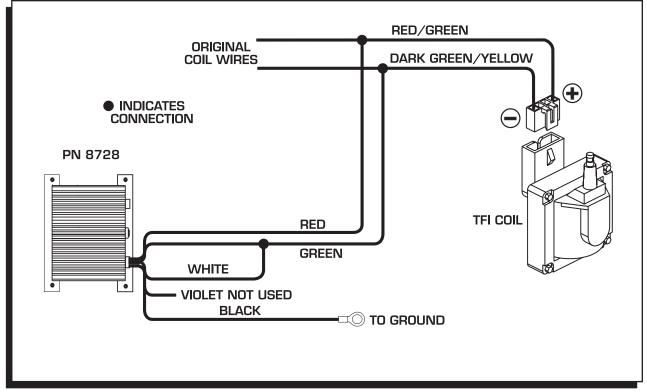


Figure 8 Wiring to a Ford TFI Ignition.

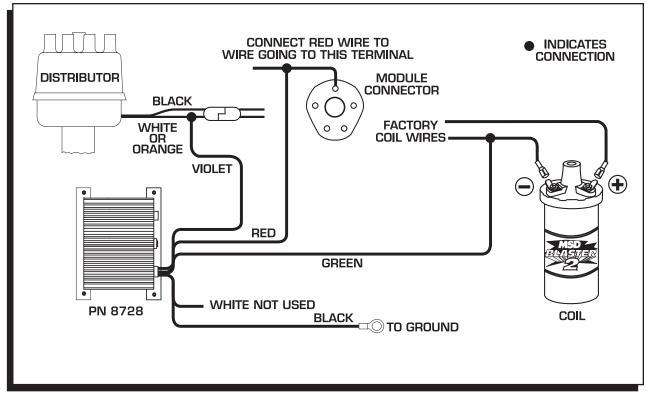


Figure 9 Wiring to a Chrysler Magnetic Pickup.

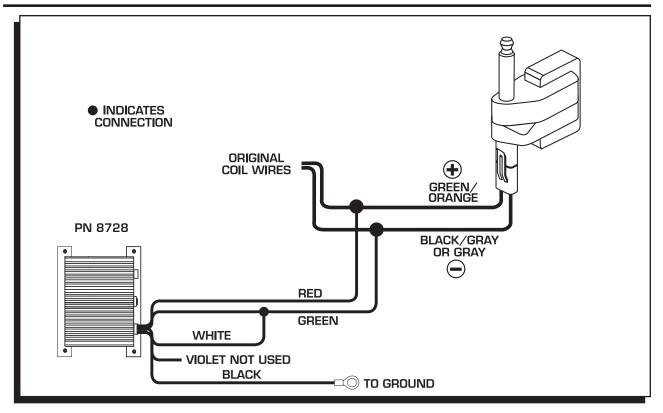


Figure 10 Wiring to a Late Model Dodge Ignition.

RPM MODULE KITS			
EVEN	ODD		
INCREMENTS	INCREMENTS		
3,000-3,800 PN 8743	3,100-3,900 PN 87431		
4,000-4,800 PN 8744	4,100-4,900 PN 87441		
5,000-5,800 PN 8745	5,100-5,900 PN 87451		
6,000-6,800 PN 8746	6,100-6,900 PN 87461		
7,000-7,800 PN 8747	7,100-7,900 PN 87471		
8,000-8,800 PN 8748	8,100-8,900 PN 87481		
9,000-9,800 PN 8749	9,100-9,900 PN 87491		
10,000-10,800 PN 8750	10,100-10,900 PN 87501		
11,000-11,800 PN 8751	11,100-11,900 PN 87511		
12,000-12,800 PN 8752	12,100-12,900 PN 87521		
13,000-13,800 PN 8753	13,100-13,900 PN 87531		

RPM MODULE SELECTORS			
3,000-5,200	PN 8670		
4,600-6,800	PN 8671		
6,000-8,200	PN 8672		
7,600-9,800	PN 8673		
9,000-11,200	PN 8674		
10,600-12,800	PN 8675		

RPM Selectors feature a dial that allows you to choose between 12 different rpm limits in 200 rpm

Kits are supplied with five modules in 200 rpm increments.

Tech Notes _



Tech Notes

Service

In case of malfunction, this MSD component will be repaired free of charge according to the terms of the warranty. When returning MSD components for warranty service, **Proof of Purchase** must be supplied for verification. After the warranty period has expired, repair service is based on a minimum and maximum fee.

All returns must have a Return Material Authorization (RMA) number issued to them before being returned. To obtain an RMA number please contact MSD Customer Service at 1 (888) MSD-7859 or visit our website at www.msdperformance.com/rma to automatically obtain a number and shipping information. When returning the unit for repair, leave all wires at the length in which you have them installed. Be sure to include a detailed account of any problems experienced, and what components and accessories are installed on the vehicle. The repaired unit will be returned as soon as possible using Ground shipping methods (ground shipping is covered by warranty). For more information, call MSD at (915) 855-7123. MSD technicians are available from 7:00 a.m. to 5:00 p.m. Monday - Friday (mountain time).

Limited Warranty

MSD warrants this product to be free from defects in material and workmanship under its intended normal use*, when properly installed and purchased from an authorized MSD dealer, for a period of one year from the date of the original purchase. This warranty is void for any products purchased through auction websites. If found to be defective as mentioned above, it will be repaired or replaced at the option of MSD. Any item that is covered under this warranty will be returned free of charge using Ground shipping methods.

This shall constitute the sole remedy of the purchaser and the sole liability of MSD. To the extent permitted by law, the foregoing is exclusive and in lieu of all other warranties or representation whether expressed or implied, including any implied warranty of merchantability or fitness. In no event shall MSD or its suppliers be liable for special or consequential damages.

*Intended normal use means that this item is being used as was originally intended and for the original application as sold by MSD. Any modifications to this item or if it is used on an application other than what MSD markets the product, the warranty will be void. It is the sole responsibility of the customer to determine that this item will work for the application they are intending. MSD will accept no liability for custom applications.

MSD • www.msdperformance.com • (915) 857-5200 • FAX (915) 857-3344 © 2013 msd LLC FRM28768 Revised 12/13 Printed in U.S.A.